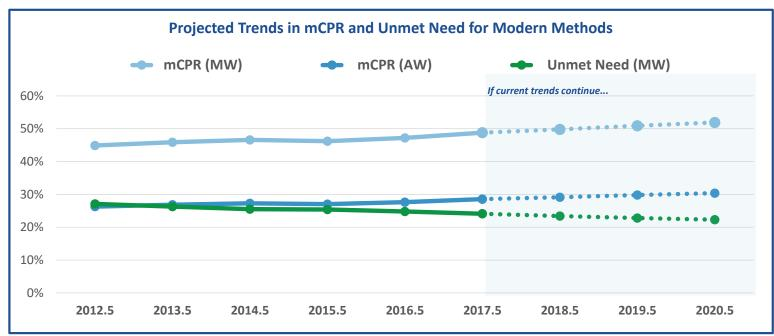
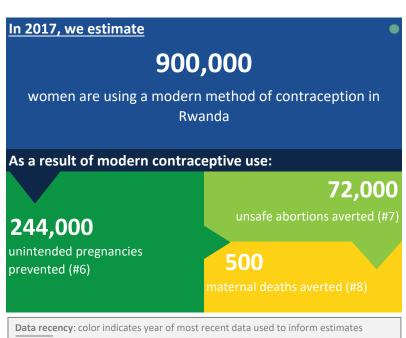
Rwanda

FP2020 2017 Core Indicators 1-9 Country Fact Sheet

			Current Estimate for 2017	Projection to 2020
•	#1	Additional Users of Modern Contraception	175,000	319,000
•	#2	Modern Contraceptive Prevalence Rate (mCPR AW)	28.6%	30.4%
0	#3	Unmet Need for Modern Contraception (MW)	24.1%	22.3%
•	#4	Demand Satisfied for Modern Contraception (MW)	66.9%	69.9%

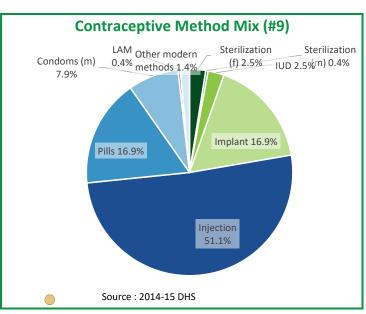




New: 2016 to Present

Recent: 2012 to 2016

Old: Prior to 2012



Data included comes from FP2020 2017 Report

Note: Service Statistics informed 2017 estimates



