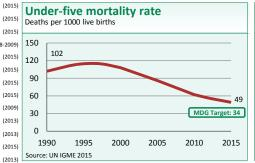
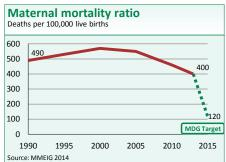
### Kenya

### **DEMOGRAPHICS**

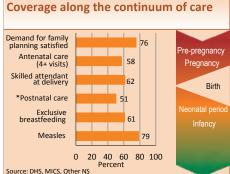






Note: MDG target calculated by Countdown to 2015.

### MATERNAL AND NEWBORN HEALTH

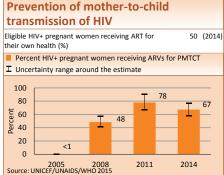






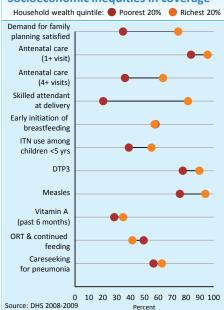
### Skilled attendant at delivery





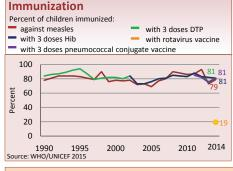
### **EQUITY**

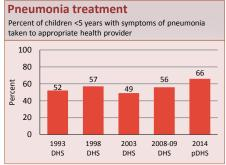
### Socioeconomic inequities in coverage



Coverage levels are shown for the poorest 20% (red circles) and the richest 20% (orange circles). The longer the line between the two groups, the greater the inequality. These estimates may differ from other charts due to differences in data sources.

### CHILD HEALTH

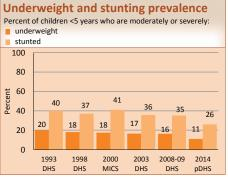


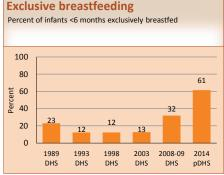


#### **NUTRITION**

Wasting prevalence (moderate and severe, %) Low birthweight prevalence (%)

(2014) Early initiation of breastfeeding (within 1 hr of birth, %) 58 (2008-2009) Introduction of solid, semi-solid/soft foods (%) 78 Vitamin A two dose coverage (%) 19 (2013)

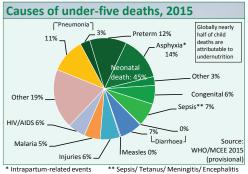


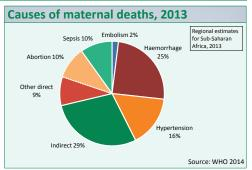




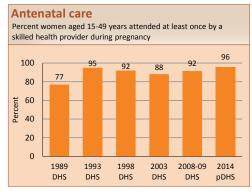
## Kenya

#### **DEMOGRAPHICS**



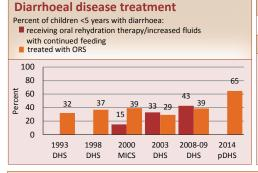


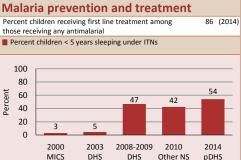
### MATERNAL AND NEWBORN HEALTH



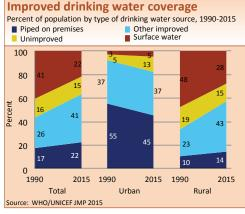
Demand for family planning satisfied (%)	76	(2014)
Antenatal care (4 or more visits, %)	58	(2014)
Malaria during pregnancy - intermittent preventive treatment (%)	17	(2014)
C-section rate (total, urban, rural; %) (Minimum target is 5% and maximum target is 15%)	6, 11, 5	(2008-2009)
Neonatal tetanus vaccine	76	(2014)
Postnatal visit for baby (within 2 days, %)	-	-
Postnatal visit for mother (within 2 days , %)	51	(2014)
Women with low body mass index (<18.5 kg/m2, %)	12	(2008-2009)

### **CHILD HEALTH**





### **WATER AND SANITATION**





### **POLICIES**

Laws or regulations that allow adolescents to access contraceptives without parental or spousal consent	Yes
Legal status of abortion (X of 5 circumstances)	3
Midwives authorized for specific tasks (X of 7 tasks)	7
Maternity protection (Convention 183)	No
Maternal deaths notification	Yes
Postnatal home visits in the first week after birth	Yes
Kangaroo Mother Care in facilities for low birthweight/preterm newborns	Yes
Antenatal corticosteroids as part of management of preterm labour	Yes
International Code of Marketing of Breastmilk Substitutes	Yes
Community treatment of pneumonia with antibiotics	-
Low osmolarity ORS and zinc for management of diarrhoea	Yes

### **SYSTEMS**

plan(s) for: maternal, newborn and child health available	TES (2015
Life Saving Commodities in Essential N	Medicine List:
Reproductive health (X of 3)	3 (2015
Maternal health (X of 3)	2 (2015
Newborn health (X of 4)	4 (2015
Child health (X of 3)	-
Density of doctors, nurses and midwives (per 10,000 population)	10.6 (2013
National availability of Emergency Obstetric Care services	54 (2003)

# (% of recommended minimum) FINANCING

health per live birth (US\$)

Per capita total expenditure on health (Int\$)	101 (2013)
General government expenditure on health as % of total government expenditure (%)	6 (2013)
Out of pocket expenditure as % of total expenditure on health(%)	45 (2013)
Reproductive, maternal, newborn and child health expenditure by source	No Data
■ General government expenditure	
■ External sources	
■ Private sources	
ODA to child health per child (US\$)	26 (2012)
ODA to maternal and neonatal	30 (2012)

Note: See annexes for additional information on the indicators above